Bathroom Taps







Description

Wall mounted exposed bath shower mixer 1/2". Ø35 mm ceramic cartridge. Semi-automatic diverter and "plus" aerator. Centre distance 150 +/- 15 mm.

Finish



Matt black 100313202

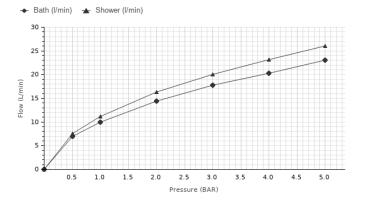
Other Finishes



Flow rate diagramme

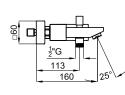
PORCELANOSA BATHROOMS

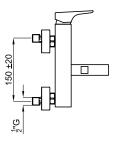
now rate diagramme							
Pressure (bar)	0	0.5	1	2	3	4	5
Flow - Bath (I/min) (±15%)	0	7	10	14.4	17.7	20.3	23
Flow - Shower (I/min) (±15%)	0	7.6	11.2	16.3	20	23.2	26



Technical drawing

Dimensions in mm





Warranty:For a warranty or other information on this product, visit our Web address: www.noken.com

Legal disclaimer: All details provided by the NOKEN's Product has an information purpose without any contractual value. In order to obtain further information about the materials and their installation please visit our showrooms. NOKEN reserves the right to modify or delete any information on this site. The images and colours shown in this site may differ from the real ones.

© 2023 noken | Edition: 26/07/2023 INT Ref.120250